

Dorset Waxed Pine Bed Frame 4FT6



Assembly Instructions

Important before assembly:

Read these instructions carefully before assembling or using the product.

Please check the contents of the boxes before attempting to assemble this product. The instructions will have a checklist of parts and fittings.

Assemble the product as close to its intended final location/room as possible.

Health & Safety:

This product or some parts of this product will be heavy. Please use an assistant when lifting.

Please keep small parts out of reach of children.

Always use on a level, even surface.

DO NOT jump on the product or any of its parts.

DO NOT use this product if any parts are missing, damaged or worn.


DO NOT use this product unless all fixings are secured.

Further instructions are on the following pages.

Please keep these instructions for future reference.



Do NOT use any power tools as this may damage the frame.






This product or some parts of this product will be heavy. Please use an assistant when lifting.



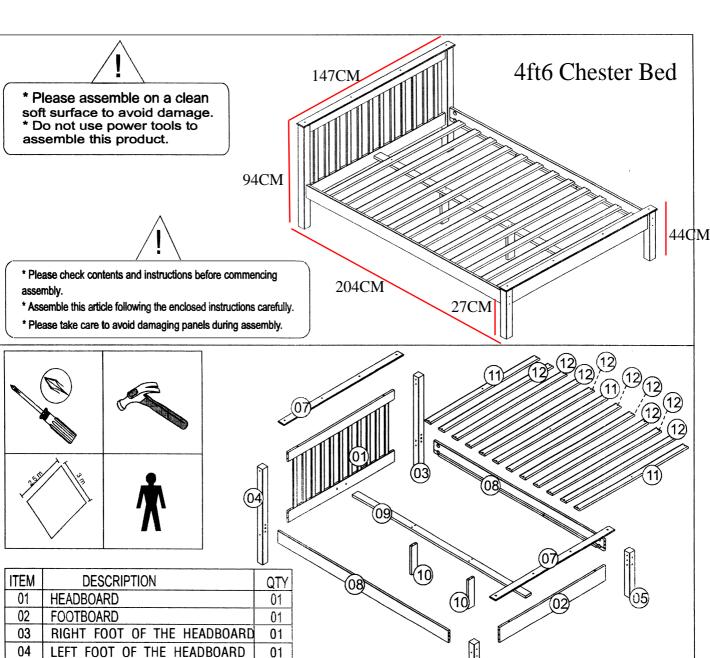


Never drag or push the pieces across a hard or stone floor as this will cause damage to the joints. Use a carpet or a rug for extra care.





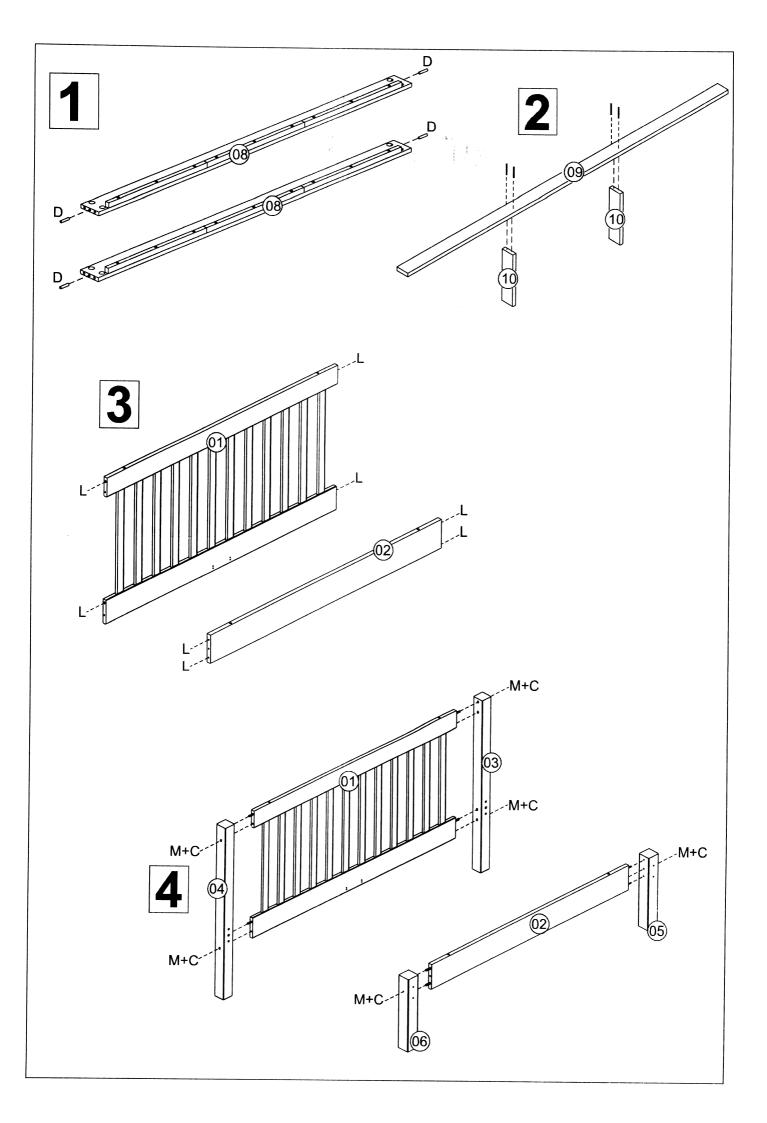
If you have problems assembling or have damaged or missing pieces, please contact our customer services (details at the back of these instructions)

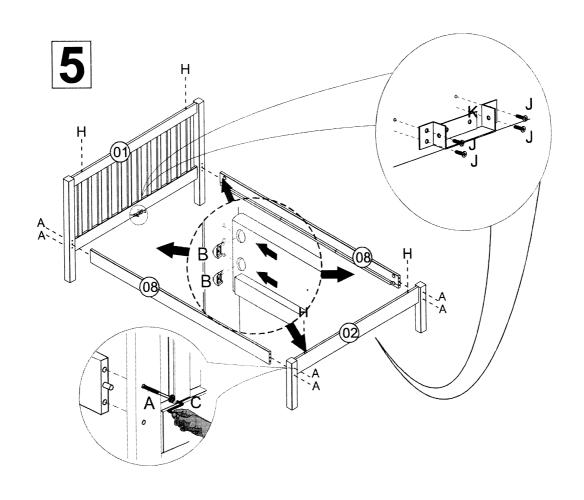


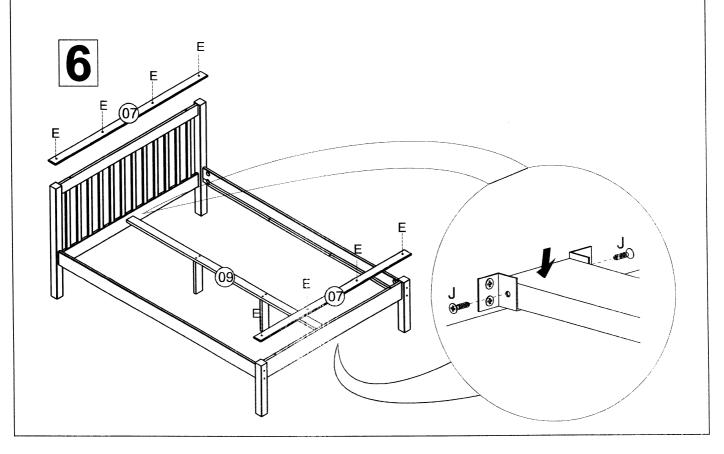
	G()
HEADBOARD	01
FOOTBOARD	01
RIGHT FOOT OF THE HEADBOARD	01
LEFT FOOT OF THE HEADBOARD	01
RIGHT FOOT OF THE FOOTBOARD	01
LEFT FOOT OF THE FOOTBOARD	01
HEAD/FOOTBOARD CAP	02
SIDE RAILS	02
CENTRAL SUPPORT	01
CENTRAL FOOT	02
SLATS	03
SLATS	09
	FOOTBOARD RIGHT FOOT OF THE HEADBOARD LEFT FOOT OF THE HEADBOARD RIGHT FOOT OF THE FOOTBOARD LEFT FOOT OF THE FOOTBOARD HEAD/FOOTBOARD CAP SIDE RAILS CENTRAL SUPPORT CENTRAL FOOT SLATS

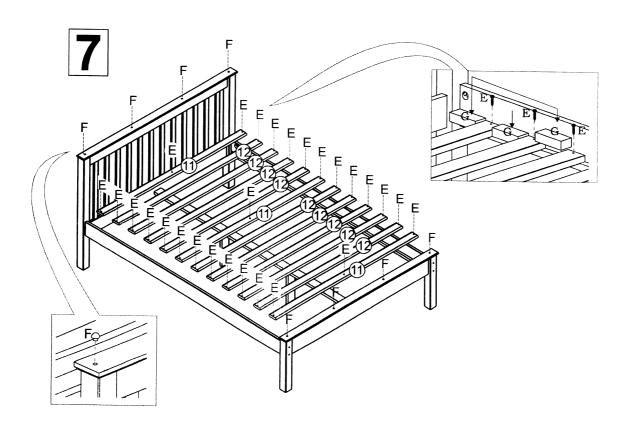
Α	1/4 X 110 SCREW	80
В	HALF MOON	80
С	HEX SCREWDRIVER	01
D	10X50 WOOD DOWEL	04
Ε	4,0X30 SCREW	35
F	WOOD CAP	80
G	SPACER BLOCK	02

Н	8X30 WCOD DOWEL	04
I	4,5X50 SCREW	04
J	3,5X16 SCREW	12
K		02
L	10x40 WOOD DOWEL	80
M	(cab17) 7x100 BOLT	06









Please dispose of all packaging safely.

General Care & Maintenance

Wipe clean with a slightly damp cloth.

Avoid the use of all household cleaners and abrasives.

Periodically check all screw & fixings to ensure they are secure.

When moving your product, carefully lift into place. Never drag or push the product across the floor as this will cause damage to the joints. If the product is used on hard flooring, such as wood or laminated floor, you must place some protection under the legs to stop the product from moving. If this is not adhered to, it could result in failure to the product that will invalidate the warranty.

For more information on cleaning and product care visit: https://www.happybeds.co.uk/help-and-advice

Notes

In the unlikely event that you have problems putting this product together or have damaged or missing parts, please contact us by visiting:

https://www.happybeds.co.uk/customer-service

