

Marvel Avengers Bedside Table



Assembly Instructions

Important before assembly:

Read these instructions carefully before assembling or using the product.

Please check the contents of the boxes before attempting to assemble this product. The instructions will have a checklist of parts and fittings.

Assemble the product as close to its intended final location/room as possible.

Health & Safety:

This product or some parts of this product will be heavy. Please use an assistant when lifting.

Please keep small parts out of reach of children.

Always use on a level, even surface.

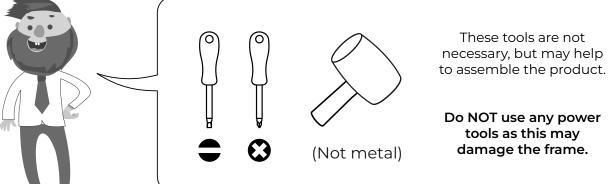
DO NOT jump on the product or any of its parts.

DO NOT use this product if any parts are missing, damaged or worn.


DO NOT use this product unless all fixings are secured.


Further instructions are on the following pages.

Please keep these instructions for future reference.

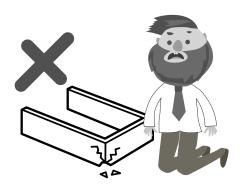



Do NOT use any power tools as this may damage the frame.



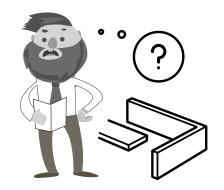



This product or some parts of this product will be heavy. Please use an assistant when lifting.



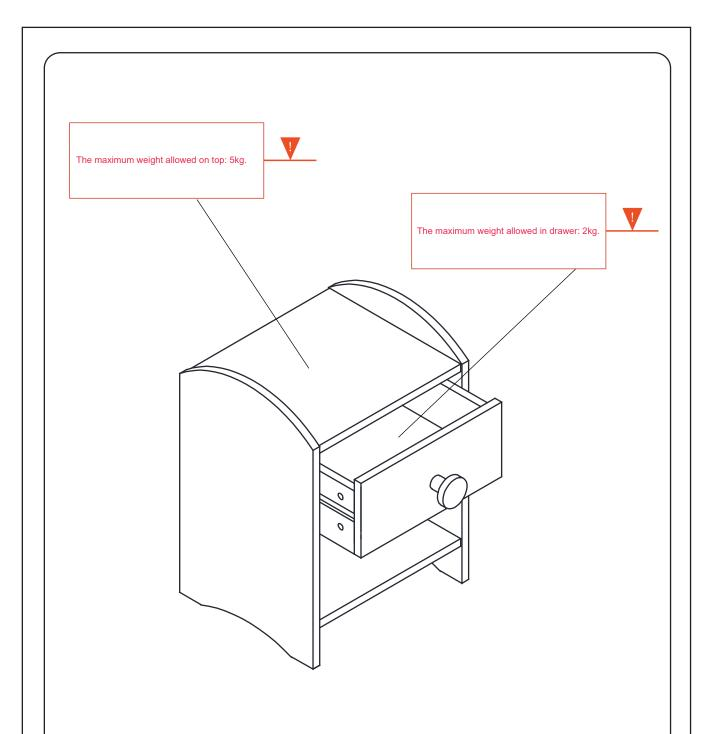


Never drag or push the pieces across a hard or stone floor as this will cause damage to the joints. Use a carpet or a rug for extra care.





If you have problems assembling or have damaged or missing pieces, please contact our customer services (details at the back of these instructions)







Factory ID: Manufactured in China Date of Manufacture: 1222(MMYY)

BEDSIDE TABLE

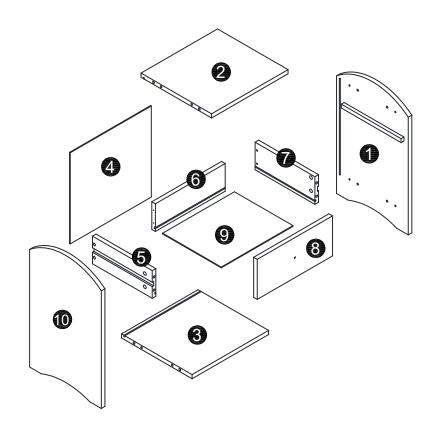
Product Code:
DIS-MICBT / DIS-MINBT /
DIS-MARBT / DIS-PRIBT / DIS-SPIBT

BIRLEA FURNITURE LTD UNIT 6A-1,WEST MEADOW RISE, CASTLE DONINGTON, DERBYSHIRE, DE74 2HL

CERTIFICATION LABEL

This bedside table models have been tested by an independent laboratory and is in compliance with FIRA/FRQG C001: 2021- Furniture - Children's Domestic Furniture - General safety requirements; FIRA/FRQG C004: 2016 + A1: 2017- Furniture - Children's Domestic Furniture - Storage Furniture - Requirements for Strength, Stability and Durability.

WARNING: THIS PRODUCT IS SUITABLE FOR CHILDREN IN THE AGE RANGE 5-12 YEARS.



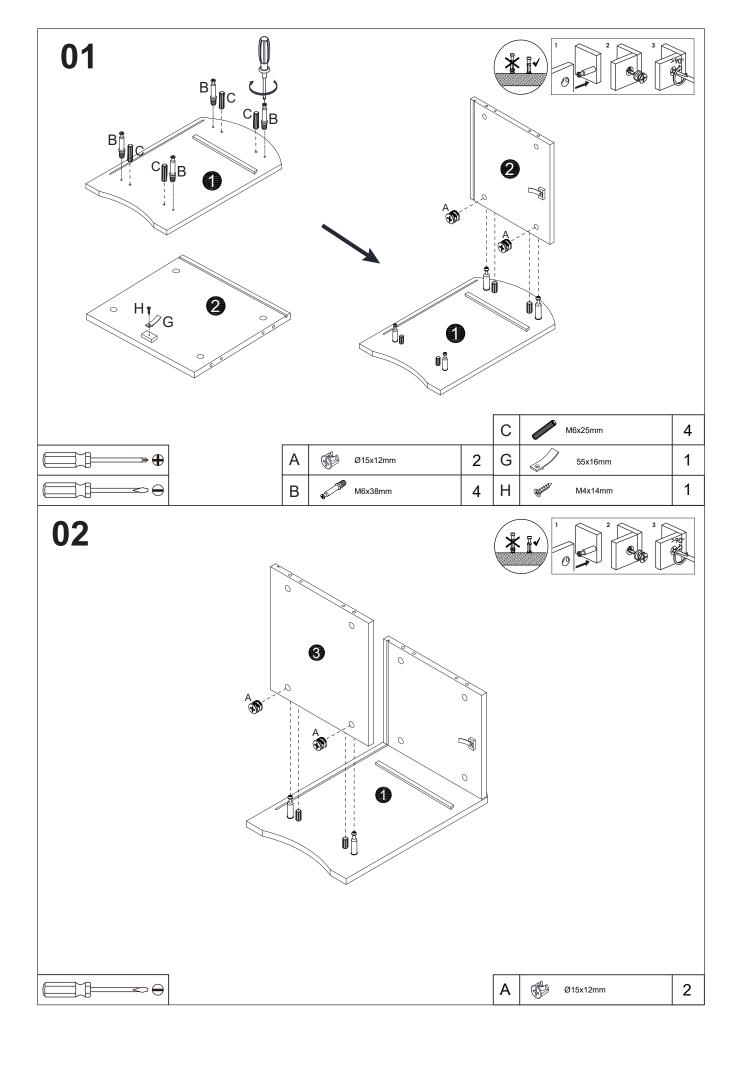
Parts List										
PART	DESCIRPTION	QTY	вох	PART	DESCIRPTION	QTY	BOX			
1	Right Side Panel	1	1	6	Drawer Back	1	1			
2	Top Panel	1	1	7	Drawer Right	1	1			
3	Bottom Panel	1	1	8	Drawer Front	1	1			
4	Back Panel	1	1	9	Drawer Bottom	1	1			
5	Drawer Left	1	1	10	Left Side Panel	1	1			

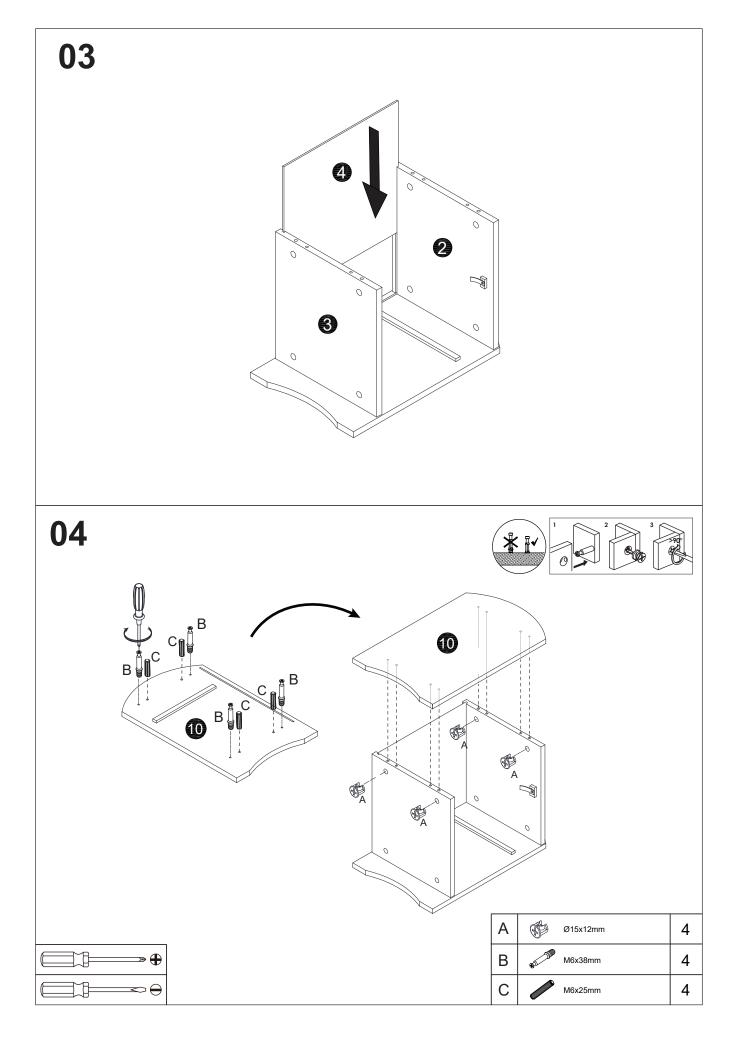
HARDWARE (IN BOX 1)

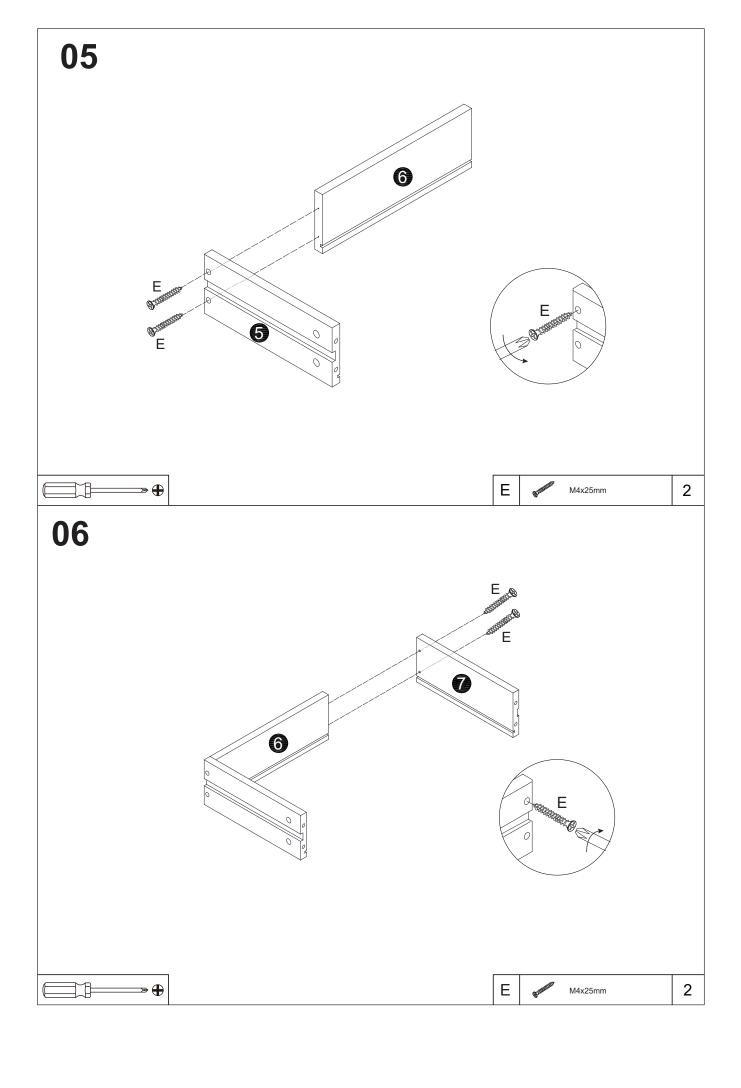
Α	Ø15x12mm	8
В	M6x38mm	12
С	M6x25mm	8
D	Ø12x10mm	4

Е	Billinggine	M4x25mm	5
F			1
G		55x16mm	1
Н	Milit	M4x14mm	1

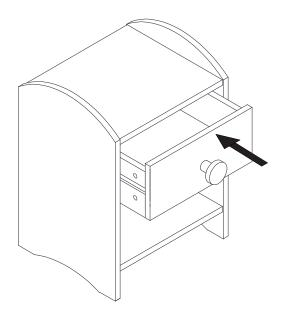
^{**}You will need a Phillips head screwdriver and a Flat head screwdriver (not provided).

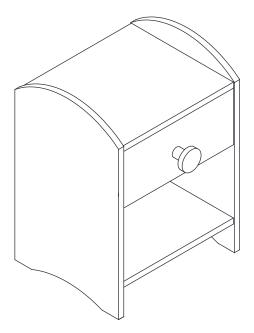






07 6 9 80 **8** В 4 M6x38mm 4 D Ø12x10mm Ε M4x25mm 1 F 0 1





Please dispose of all packaging safely.

General Care & Maintenance

Wipe clean with a slightly damp cloth.

Avoid the use of all household cleaners and abrasives.

Periodically check all screw & fixings to ensure they are secure.

When moving your product, carefully lift into place. Never drag or push the product across the floor as this will cause damage to the joints. If the product is used on hard flooring, such as wood or laminated floor, you must place some protection under the legs to stop the product from moving. If this is not adhered to, it could result in failure to the product that will invalidate the warranty.

For more information on cleaning and product care visit: https://www.happybeds.co.uk/help-and-advice

Notes

In the unlikely event that you have problems putting this product together or have damaged or missing parts, please contact us by visiting:

https://www.happybeds.co.uk/customer-service

